

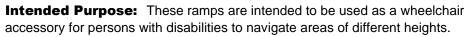




doorline-multi™

Instructions for use

Product codes: DM5, DM7



Before use

- Remove and retain all packaging
- Ensure the ramp has not been damaged in transit or storage.
- Carefully read the instructions and warning texts before using ramps. Keep instructions for reference.
- Ensure the surface is firm, stable and able to bear the intended load.
- The capacity of the ramp is 300kg (661lbs) assuming the ramp rests on the threshold.

Note: The handle can be moved to the other side of the ramp if this is more convenient. Use a 10mm spanner for the fixings and beware of sharp edges around the holes on the handle tube when it is removed. Do not over-tighten.

To Deploy

- Position the ramp so the lip rests on the threshold (pic 1).
- Ensure the ramp does not become dislodged in use. Check the ramp is firmly located, and stable each time it is used. Take care when using the ramp, so that no part of the wheelchair catches and moves it.
- To carry the ramp, use the foldaway carry handle (pic. 2).

Maintenance

- If the ramps become damaged or slippery in any way, they should not be used (contact supplier/manufacturer).
- The ramps may be cleaned with normal cleaning products and left to dry before use.
- Maximum recommended cleaning temperature 50°C, please enquire for further details on use with industrial cleaning machines

Recycling

- For disposal of this product, please liaise with a metals recycling contractor
- All the materials in the ramps are 100% recyclable. Detach all rubber detail and send the aluminium parts to metal recycling.
- If you no longer require this product and it was loaned to you by a local authority, please contact them to discuss its removal from your property.

Warranty

- The ramps carry a comprehensive 2-year warranty for normal use, conditions apply.
- Use other than published/intended will void the warranty.
- The ramps are not designed for permanent outside use and must not be fixed down.
- Any modification/repair other than by manufacturer will void the warranty.









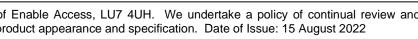


RampCentre is a registered trademark of Enable Access, LU7 4UH. We undertake a policy of continual review and research, which may lead to changes in product appearance and specification. Date of Issue: 15 August 2022

Enable Access, Unit R, Cherrycourt Way, Leighton Buzzard, LU7 4UH, UK.

EC REP Enable Access Global Ltd, 27 Phibsboro Place, Dublin 7, D07 V20, Republic of Ireland For technical support or details on your nearest stockist please call 020 8275 0375











doorline-multi™

Instructions for use

Product codes: DM5, DM7

Doorline-multi

Kev Product Information

| Code | Max Recom. Height | Total Length | Capacity | Weight | |
|--------------------|----------------------|--------------|--------------|-----------------|--|
| DM5 | 10cm (3.9ins) | 56cm (22ins) | 300kg (47st) | 3.6kg (7.8lbs) | |
| DM7 | 13cm (5.1ins) | 74cm (29ins) | 300kg (47st) | 4.7kg (10.4lbs) | |
| Width 70cm (28ins) | | | | | |

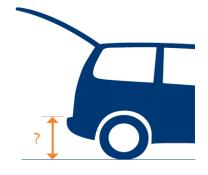
Gradient/Slope

| 1:6 (10°) | ⊢ 6x Height −−− | Acceptable in some cases for assisted access and powered wheelchairs. |
|-----------|---------------------------|--|
| 1:8 (8°) | 8 x Height | A good balance between gradient and space use, suited for events etc. |
| 1:12 (5°) | ⊢ 12 x Height — I Height | Often required by social services/local authorities. Minimum required Building Regs Doc M for installed ramps. |
| 1:15 (4°) | ⊢— 15 x Height — I Height | Sometimes required by social services/local authorities for independent access. |

Ramp Length

a. Measure the step height / level difference. (Total height of steps or height to resting point on vehicle).





b. Use the Ramp Length Guide to decide which length you need.

Ramp Length Guide

| Step height/level difference (up to) | Length at 1:6 | Length at 1:8 | Length at 1:12 |
|---|-----------------|-----------------|-----------------|
| 10cm (4") | 60cm (2') | 80cm (2' 7") | 120cm (3' 11") |
| 15cm (6") | 90cm (2' 11") | 120cm (3' 11") | 180cm (5′ 11″) |
| 20cm (8") | 120cm (3' 11") | 160cm (5′ 3″) | 240cm (7′ 10″) |
| 25cm (10") | 150cm (4' 11") | 200cm (6′ 7") | 300cm (9′ 10″) |
| 30cm (1') | 180cm (5′ 11") | 240cm (7' 10") | 360cm (11' 10") |
| 45cm (1' 6") | 270cm (8' 10") | 360cm (11' 10") | 540cm (17′ 9") |
| 60cm (2') | 360cm (11' 10") | 480cm (15′ 9") | 720cm (23' 7") |



RampCentre is a registered trademark of Enable Access, LU7 4UH. We undertake a policy of continual review and research, which may lead to changes in product appearance and specification. Date of Issue: 15 August 2022

Enable Access, Unit R, Cherrycourt Way, Leighton Buzzard, LU7 4UH, UK.

EC REP Enable Access Global Ltd, 27 Phibsboro Place, Dublin 7, D07 V20, Republic of Ireland

For technical support or details on your nearest stockist please call 020 8275 0375